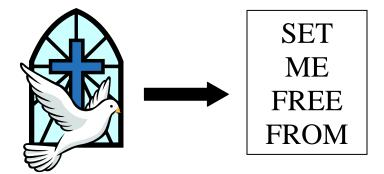
TIMOTHY CLUB Pre-Encounter Session 3

Name of Child:

The Holy Spirit Will Help Me

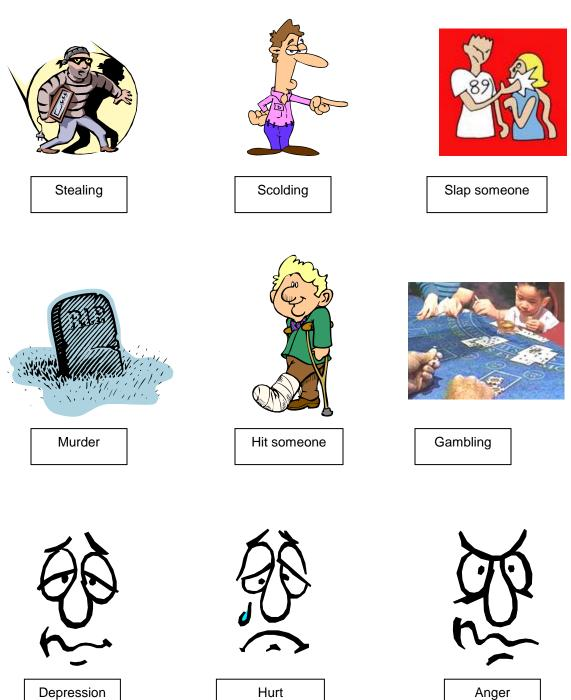
Activity 1: The Holy Spirit helps us to change

Fill in the blank that starts with the letter **S** below.



<u>S____</u>

Activity 2: Look the pictures below, tick (\checkmark) those you think that God can set you free from.



Pre-Encounter Notes (7 - 9 years old)Student worksheet



Smoking



Frustration



Worshipping idols



Drinking



Fighting



Pushing



Swearing



Cheating



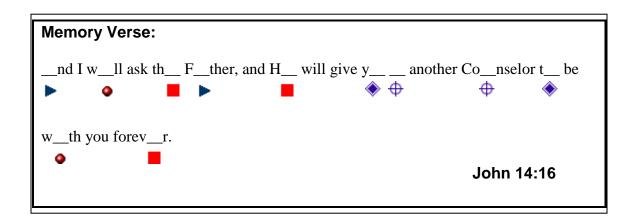
Bad Habit

Holy Spirit, I need you to set me free from

Activity 3: Memory Verse

Use these shapes to help you to decode the vowels in the memory verse below:

- >: to represent letter 'a'.
- : to represent letter 'e'.
- : to represent letter 'i'.
- : to represent letter 'o'.
- +: to represent letter 'u'.



Activity 4: Weave a heart

Materials needed:

- a) White papers
- b) Scissors
- c) A white sticker label

Cut one piece of white paper into 4 strips. Each child takes 2 strips of paper. Fold and cut a "tombstone" shape out of each strip of paper with the bottom on the fold. Cut a slit in each tombstone on the folded edge. Make the slit slightly longer than the width of the second piece of paper. Began weaving the 2 tombstone-shaped pieces together to form a heart. Refer to diagram below for help. After completing step 5(see diagram), paste the white sticker label onto the weaved heart(see arrow). Write your name on the label.

